Designation: D 25 - 99 (Reapproved 2005)

Standard Specification for Round Timber Piles¹

This standard is issued under the fixed designation D 25; the number immediately following the designation indicates the year of original adoption or, in the case of revision, the year of last revision. A number in parentheses indicates the year of last reapproval. A superscript epsilon (ϵ) indicates an editorial change since the last revision or reapproval.

This standard has been approved for use by agencies of the Department of Defense.

1. Scope

- 1.1 This specification covers the physical characteristics of unused round timber piles to be used either treated or untreated.
- 1.2 This specification is not intended for preused piles unless the piles have the quality specified by this specification and design stresses equal to or greater than those derived from Method D 2899.
- 1.3 The values stated in inch-pound units are to be regarded as standard. The values given in parentheses are mathematical conversions to SI units that are provided for information only and are not considered standard.
- 1.4 This standard does not purport to address all of the safety concerns, if any, associated with its use. It is the responsibility of the user of this standard to establish appropriate safety and health practices and determine the applicability of regulatory limitations prior to use.

2. Referenced Documents

- 2.1 ASTM Standards: ²
- D 9 Terminology Relating to Wood
- D 2555 Test Methods for Establishing Clear Wood Strength Values
- D 2899 Method for Establishing Design Stresses for Round Timber Piles

3. Species of Wood

3.1 Piles shall be of any species of wood for which clear wood strength values are given in Test Methods D 2555.

4. Classification

4.1 Timber piles are commonly used to transfer structural loads to sub surface soil bearing strata by way of friction or tip end bearing forces, or both.

- 1 This specification is under the jurisdiction of ASTM Committee D07 on Wood and is under the jurisdiction of Subcommittee D07.04 on Pole and Pile Products. Current edition approved Oct. 1, 2005. Published October 2005. Originally approved in 1915. Last previous edition approved in 1999 as D 25 99 $^{\text{e}1}$.
- ² For referenced ASTM standards, visit the ASTM website, www.astm.org, or contact ASTM Customer Service at service@astm.org. For *Annual Book of ASTM Standards* volume information, refer to the standard's Document Summary page on the ASTM website.

- 4.2 Method D 2899 provides a basis for specifying the pile size. This standard gives a procedure for estimating the design stress at any location along the pile length. As design stress must always exceed that imposed under service conditions, the quotient of the structural loads divided by the design stress gives an estimate of the minimum section property required at any location.
- 4.3 Under this specification, pile size requirements estimated at a critical location are extrapolated to either the tip or butt end assuming a linear taper. For this specification, piles are classified by nominal circumference and length.

5. Quality Requirement (All Piles)

- 5.1 Piles shall be of sound wood, free of decay, insect attack, marine borer attack, and *Limnoria* damage, except as herein allowed in 13.2 and 14.1.
- 5.2 Piles shall be cut above the ground swell and have a taper from butt to tip.
- 5.3 Piles shall have an average rate of growth measured in the outer 50 % of the radius at the pile tip of not less than 6 rings per inch and shall have an average summerwood content of not less than 33.3 % in the outer 50 % of the tip radius. Exception: Piles with less than 6 rings per inch are acceptable if the average is 50 % or more summerwood present in the outer 50 % of the pile tip radius.
- 5.4 Piles that cannot be adequately inspected for the physical requirements specified in this specification due to adhering barnacles or other material shall not be permitted.

6. Lengths

- 6.1 All piles shall be furnished in lengths specified, except that tolerances shall be allowed as follows:
- 6.1.1 Piles 40 ft (12.2 m) and shorter—plus 1 ft (0.3 m), minus 6 in. (152 mm).
- 6.1.2 Piles 41 ft (12.5 m) or longer—plus 2 ft (0.6 m), minus 6 in. (152 mm).

7. Sizes

7.1 Pile sizes are specified according to nominal circumference 3 ft from the butt or at the tip. Tables are provided in Appendix X1.1 to facilitate the selection of pile dimensions.

Copyright © ASTM International, 100 Barr Harbor Drive, PO Box C700, West Conshohocken, PA 19428-2959, United States

- 7.2 The out-of-round ratio (maximum to minimum diameter) at the butt or the tip shall not exceed 1.2.
- 7.3 All circumference measurements shall be taken under the bark.
- 7.4 Circumference at the butt shall not exceed circumference 3 ft (0.9 m) from the butt by more than 8 in. (203 mm).
- 7.5 Circumferences given in Table X1.4 and Table X1.2 are minimum values. No more than 10 % of piles in any shipment shall have tip circumferences less than the tabulated values. Of those that are below tabulated values, none shall vary from tabulated values by more than 2 in. (51 mm).

8. Sapwood

8.1 Wood piles for preservative treatment shall have sufficient sapwood to meet minimum penetration requirements.

9. Cutting and Trimming

- 9.1 Butts and tips of piles shall be sawed square with the axis of the piles and shall not be out of square by more than ½10 in./in. (100 mm/m) of diameter.
- 9.2 All knots and limbs shall be cut flush with the surface of the pile, except that knots may be hand-trimmed flush with the surface of the swell surrounding the knot.

10. Peeling (Shaving)

- 10.1 Piles are classified according to the extent of bark removal as clean-peeled, rough-peeled, or unpeeled.
- 10.1.1 Clean-peeled piles require the removal of all outer bark. In addition, at least 80% of the inner bark, well-distributed over the surface of the pile, shall be removed. Piles for preservative treatment shall have no strip of inner bark larger than 1 by 6 in. (25 by 152 mm).

- 10.1.2 Rough-peeled piles require the complete removal of all outer bark.
 - 10.1.3 Unpeeled piles require no bark removal.

11. Straightness

- 11.1 A straight line from the center of the butt to the center of the tip shall lie entirely within the body of the pile.
- 11.2 Piles shall be free from short crooks that deviate more than $2\frac{1}{2}$ in. (64 mm) from straightness in any 5-ft (1.5-m) length (see Fig. 1).

12. Twist of Grain

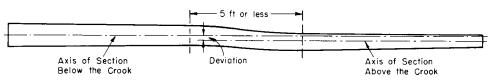
12.1 Spiral grain shall not exceed 180 deg of twist when measured over any 20-ft (6.1-m) section of the pile.

13. Knots

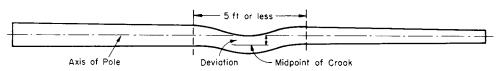
- 13.1 Sound knots shall be no larger than one sixth the circumference of the pile located where the knot occurs. Cluster knots shall be considered as a single knot, and the entire cluster cannot be greater in size than permitted for a single knot. The sum of knot diameters in any 1-ft (304-mm) length of pile shall not exceed one third of the circumference at the point where they occur. Knots shall be measured in accordance with Terminology D 9, and at a right angle to the length of the pile.
- 13.2 Piles may have unsound knots not exceeding half the permitted size of a sound knot, provided that the unsoundness extends to not more than a 1 ½-in. (38-mm) depth, and that the adjacent areas of the trunk are not affected.

14. Holes and Scars

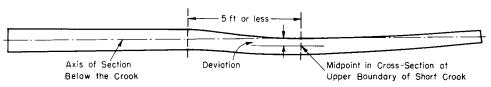
14.1 Holes less than ½ in. (12.7 mm) in average diameter shall be permitted in the external tangential surface of piles,



Case I-Where the Reference Axes are Approximately Parallel



Case 2-Where Axes of Sections Above and Below the Crook
Coincide or are Practically Coincident



Case 3-Where Axis of Section Above Short Crook is not Parallel or Coincident with Axis Below the Crook

The three cases shown are typical, and are intended to establish the principle of measuring shorty crooks. There may be other cases not exactly like those illustrated.

Note—5 ft = 1.5 m

FIG. 1 Measurement of Short Crook

provided that the sum of the average diameters of all holes in any square foot of pile surface does not exceed 1 $\frac{1}{2}$ in. (38 mm), and the depth of any hole does not extend to more than 1 $\frac{1}{2}$ in. (38 mm) and provided that the holes are not caused by decay, marine borer attack, or *Limnoria* damage.

- 14.2 Internal holes or damage to the cross-section (bearing) surfaces caused by decay, marine borers (shipworms or pholads), or insects are not permitted.
- 14.3 Piles having sound turpentine scars undamaged by insects shall be permitted.

15. Checks, Shakes, and Splits

15.1 A check shall not extend any deeper than to the pith. There shall not be any two or more checks extending to the pith which become contiguous at the pith, except as modified by 15.3. A check is defined as a lengthwise separation of the wood

across the rings of normal growth, extending from the surface toward the pith, but not extending through the piece.

- 15.2 The length of any shake or combination of shakes in the outer one half of the radius of the butt of the pile, when measured along the curve of the annual ring, shall not exceed one third of the circumference of the butt of the pile. A shake is defined as a circumferential separation of the rings of normal growth.
- 15.3 Splits shall not be longer than the butt diameter. A split is defined as a lengthwise separation of the wood across the rings of normal growth, extending from one surface through the piece to the opposite surface.

16. Keywords

16.1 piles; round timber piles; timber

APPENDIX

(Nonmandatory Information)

X1. PILE SIZE OPTIONS

X1.1 Two pile classification systems have evolved along with Specification D 25 since its adoption in 1937. The original version of the standard referenced three pile Classes (A, B and C). These classes targeted different end uses: "A" was designated for use in railway trestles and bridges," B" was for use in docks, wharves and highway work and "C" was for use in submerged foundations, cofferdams falsework and temporary structures. The main difference between classes A and B was in the size cap they would support (minimum of 14 in. for class A and 12 in. for class B). Class C was of lower quality. In 1970 the 3-Class system table of sizes was replaced with two tables giving common round timber dimensions arranged to facilitate the selection of piles according to a required minimum butt dimension (friction piles) or a required minimum tip dimension (end-bearing piles). In 1991, the two table system was replaced with four tables, reflecting the difference in shape of southern pine piles and Class A and B were referenced in a footnote to the required minimum butt tables.

X1.1.1 In 1998, it was voted to place greater emphasis on class A and B pile sizes and add an "eight inch tip, natural taper" classification. The class A and B sizes shown in Table X1.1 are the same as those presented in the original 1937 edition of Specification D 25. The "8 inch tip" class adopted by New York City in the 1960s is a replacement for class C and applies for piles up to 40 ft in length.

X1.2 Tables X1.2-X1.5 provide options for major pile species specified according to either a minimum nominal butt or a minimum nominal tip circumference. When the butt circumference is specified, the tip circumference shall not be less than that shown in Tables X1.2 and X1.3. When the top circumference is specified, the butt circumference shall not be

TABLE X1.1 Specified Minimum Butt and Tip Sizes for Class A and Class B Piles

		Pile Circumference (in.) Diameter (in.) given in brackets									
Length (ft)		Class A			Class B ^A						
J ()	3 ft fro	3 ft from butt		3 ft fro	3 ft from butt		8 in. tip				
	min	max	tip	min	max	tip	•				
		Douglas F	ir, South	ern Pine							
Under 40						25	25				
40 E4 incl		57	28	38		[8]	[8]				
40-54, incl.		[18]	[9]	[12]		22					
55-74, incl.	44	57	25		63	[7]					
	[14]	[20]	[8]		[20]						
75-90, incl.			22	41		19					
		63	[7]	[13]		[6]					
Over 90		[20]	19			16					
			[6] Oak			[6]					
Under 30			28	38	57	22					
011401 00	44	57	[9]	[12]	[18]	[7]					
30-40, incl.	[14]	[18]	1	41	63	19					
				[13]	[20]	[6]					
Over 40			25			16					
			[8]			[5]					

^A For Class B piles a minimum circumference of 34 in. (864 mm) or a diameter of 11 in. (279 mm) at a point 3 ft (1 m) from the butt may be specified for lengths of 25 ft (7.6 m) and under.

less than that shown in Tables X1.4 and X1.5. The differences between Tables X1.2 and X1.3 and Tables X1.4 and X1.5 reflect the difference between southern pine and the predominate west coast species. Southern pine generally has a linear taper of roughly 0.2 in./ft from the butt to the tip. The predominant west coast pile species exhibit a smaller taper below 20 ft from the butt, giving them larger tips for a given butt size.

TABLE X1.2 Specified Butt Circumferences with Corresponding Minimum Tip Circumferences for Coast Douglas Fir Piles and Other Species, Except Southern Yellow Pine^{A,B}

[Approximate Diameters in Brackets]

			L	Approxima	le Diameter	s III Diackei	ເວງ				
Required Minimum	22	25	28	31	35	38	41	44	47	50	57
Circumference, in.	[7]	[8]	[9]	[10]	[11]	[12]	[13]	[14]	[15]	[16]	[18]
3 ft from Butts											
Length (ft)					Minimum	Tip Circumfei	rences, in.				
20	16.0	16.0	16.0	18.0	22.0	25.0	28.0				
	[5.1]	[5.1]	[5.1]	[5.7]	[7.0]	[8.0]	[8.9]				
25	16.0	16.0	16.0	17.0	20.5	23.5	26.5	29.5			
	[5.1]	[5.1]	[5.1]	[5.4]	[6.5]	[7.5]	[8.4]	[9.4]			
30	16.0	16.0	16.0	16.0	19.0	22.0	25.0	28.0			
	[5.1]	[5.1]	[5.1]	[5.1]	[6.0]	[7.0]	[8.0]	[8.9]			
35				16.0	18.0	21.0	24.0	27.0	30.0		
				[5.1]	[5.7]	[6.7]	[7.6]	[8.6]	[9.5]		
40				16.0	17.0	20.0	23.0	26.0	29.0		
				[5.1]	[5.4]	[6.4]	[7.3]	[8.3]	[9.2]		
45					16.5	18.5	21.0	24.0	27.0	30.0	
					[5.3]	[5.9]	[6.7]	[7.6]	[8.6]	[9.5]	
50					16.0	17.0	19.0	22.0	25.0	28.0	
					[5.1]	[5.4]	[6.0]	[7.0]	[8.0]	[8.9]	
55						16.5	17.5	20.3	23.3	26.3	31.3
						[5.3]	[5.6]	[6.5]	[7.4]	[8.4]	[10.0]
60			•••			16.0	16.0	18.6	21.6	24.6	31.6
						[5.1]	[5.1]	[5.9]	[6.9]	[7.8]	[10.0]
65						16.0	16.0	17.3	18.9	21.9	28.9
						[5.1]	[5.1]	[5.5]	[6.0]	[7.0]	[9.2]
70	•••	•••	•••		•••	16.0	16.0	16.0	16.2	19.2	26.2
75						[5.1]	[5.1]	[5.1]	[5.2]	[6.1]	[8.3]
75					•••		16.0	16.0	16.1	17.6 [5.6]	24.0
22							[5.1]	[5.1]	[5.1] 16.0		[7.6]
80						•••	16.0 [5.1]	16.0 [5.1]	[5.1]	16.0 [5.1]	21.8 [6.9]
85							[5.1] 16.0	[5.1] 16.0	16.0	[5.1] 16.0	20.6
85							[5.1]	[5.1]	[5.1]	[5.1]	[6.6]
90							16.0	16.0	16.0	16.0	19.5
90			•••				[5.1]	[5.1]	[5.1]	[5.1]	[6.2]
95							16.0	16.0	16.0	16.0	18.8
95		•••		•••	•••	•••	[5.1]	[5.1]	[5.1]	[5.1]	[6.0]
100							16.0	16.0	16.0	16.0	18.0
100	•••	•••	•••		•••	•••	[5.1]	[5.1]	[5.1]	[5.1]	[5.7]
105										16.0	17.0
.00	•••	•••				•••				[5.1]	[5.4]
110										16.0	16.0
			***							[5.1]	[5.1]
115											16.0
-											[5.1]
120											16.0
											[5.1]

A Where the taper applied to the butt circumferences calculate to a circumference at the tip of less than 16 in., the individual values have been increased to 16 in. to ensure a minimum of 5-in. tip for purposes of driving.

 $^{^{}B}$ To convert to metric dimensions, 1 in. = 25.4 mm.

TABLE X1.3 Specified Butt Circumferences with Corresponding Minimum Tip Circumferences for Southern Yellow Pine Piles A,B,C,D,E

Required Minimum Circumference, in. 3 ft from Butts	22 [7]	25 [8]	28 [9]	31 [10]	35 [11]	38 [12]	41 [13]	44 [14]	47 [15]	50 [16]	57 [18]
Length (ft)					Minimum	Tip Circumfer	rences, in.				
20	16 [5.1]	16 [5.1]	18 [5.7]	21 [6.7]	25 [8.0]	28 [8.9]	31 [9.9]	34 [10.8]	37 [11.8]	40 [12.7]	47 [15.0]
25	16 [5.1]	16 [5.1]	17 [5.4]	20 [6.4]	24 [7.6]	27 [8.6]	30 [9.5]	33 [10.5]	36 [11.4]	39 [12.4]	46 [14.6]
30	16	16	16	19	23	26	29	32	35	38	45
35	[5.1] 	[5.1] 	[5.1] 	[6.0] 18	[7.3] 22	[8.3] 25	[9.2] 28	[10.2] 31	[11.1] 34	[12.1] 37	[14.3]
40				[5.7] 17	[7.0] 21	[8.0] 24	[8.9] 27	[9.9] 30	[10.8] 33	[11.8] 36	[14.0] 43
45				[5.4] 	[6.7] 20	[7.6] 23	[8.6] 26	[9.5] 29	[10.5] 32	[11.4] 35	[13.7] 42
50					[6.4] 19	[7.3] 22	[8.3] 25	[9.2] 28	[10.2] 31	[11.1] 34	[13.4] 41
55					[6.0]	[7.0] 21	[8.0] 24	[8.9] 27	[9.9] 30	[10.8] 33	[13.0] 40
60						[6.7] 20	[7.6] 23	[8.6] 26	[9.5] 29	[10.5] 32	[12.7] 39
						[6.4]	[7.3]	[8.3]	[9.2]	[10.2]	[12.4]
65						19 [6.0]	22 [7.0]	25 [8.0]	28 [8.9]	31 [9.9]	38 [12.1]
70			•••			18 [5.7]	21 [6.7]	24 [7.6]	27 [8.6]	30 [9.5]	37 [11.8]
75	•••	•••					20	23	26	29	36
80							[6.4] 19	[7.3] 22	[8.3] 25	[9.2] 28	[11.4] 35
85							[6.0] 18 [5.7]	[7.0] 21 [6.7]	[8.0] 24 [7.6]	[8.9] 27 [8.6]	[11.1] 34 [10.8]

A Where the taper applied to the butt circumferences calculate to a circumference at the tip of less than 16 in., the individual values have been increased to 16 in. to ensure a minimum of 5-in. tip for purposes of driving.

 $^{^{}B}$ To convert to metric dimensions, 1 in. = 25.4 mm.

^C Class A piles are all those listed with a specified required minimum circumference of 44 in. at 3 ft from butt.

^D Class B piles are those listed with a specified required minimum circumference at 3 ft from butt of 35 in. and lengths of 20 to 25 ft minimum circumference at 3 ft from

butt of 38 in. and lengths of 20 to 50 ft, and minimum circumference at 3 ft from butt of 41 in. and lengths of 55 to 80 ft.

E Southern Yellow Pine piles are generally available in lengths shorter than 70 ft or girth of less than 50 in. at 3 ft from butt. A dark horizontal line in each column designates pile sizes (above the line) which are generally available. The purchaser should inquire as to availability of sizes below the lines.

TABLE X1.4 Specified Tip Circumferences with Corresponding Minimum Butt Circumferences for Piles of Coast Douglas Fir and Other Species Except Southern Yellow Pine^{A,B}

[Approximate Diameters in Brackets]

Tip Circumference, [5] [6] [7] [8] [9] [10] [111] [12] [12] [12] [13] [14] [12] [14] [15] [16] [17] [18] [18] [18] [18] [18] [18] [18] [18				· ·					
Length, ft	Required Minimum	16	19	22	25	28	31	35	38
Length, ft		[5]	[6]	[7]	[8]	[9]	[10]	[11]	[12]
20				0		form Doublin			
[6,7]		01.0	04.0				20.0	40.0	40.0
25	20								
17.1	25								
30	25								
[7.5]	30								
35 24.8 27.8 30.8 33.8 36.8 39.8 43.8 46.8 1 (7.9) [8.8] [9.8] [10.8] [11.7] [12.7] [13.9] [14.9] 40 26.0 29.0 32.0 35.0 38.0 41.0 45.0 48.0 [8.7] [9.6] [10.6] [11.6] [12.5] [13.5] [44.7] [15.7] 50 28.5 31.5 34.5 37.5 40.5 43.5 47.5 50.5 [9.1] [10.0] [11.0] [11.9] [12.9] [13.8] [15.1] [16.1] 55 29.8 32.8 35.8 38.8 41.8 44.8 48.8 51.8 60 31.0 34.0 37.0 40.0 43.0 46.0 50.0 53.0 [9.5] [10.4] [11.4] [12.4] [13.3] [14.3] [15.5] [16.5] 60 31.0 34.0 37.0 40.0 4	30								
17.9 18.8 19.8 10.8 11.17 12.7 13.9 14.9 40 26.0 29.0 32.0 35.0 35.0 41.0 45.0 48.0 48.0 48.0 48.0 48.0 48.0 48.0 48.0 48.0 48.0 48.0 48.0 48.0 48.0 48.0 48.0 48.0 48.0 48.0 48.0 48.0 48.0 48.0 48.0 48.0 48.0 48.0 48.0 48.0 48.0 48.0 48.0 48.0 48.0 48.0 48.0 48.0 48.0 48.0 48.0 48.0 48.0 48.0 48.0 48.0 48.0 48.0 48.0 48.0 48.0 48.0 48.0 48.0 48.0 48.0 48.0 48.0 48.0 48.0 48.0 48.0 48.0 48.0 48.0 48.0 48.0 48.0 48.0 48.0 48.0 48.0 48.0 48.0 48.0 48.0 48.0 48.0 48.0 48.0 48.0 48.0 48.0 48.0 48.0 48.0 48.0 48.0 48.0 48.0 48.0 48.0 48.0 48.0 48.0 48.0 48.0 48.0 48.0 48.0 48.0 48.0 48.0 48.0 48.0 48.0 48.0 48.0 48.0 48.0 48.0 48.0 48.0 48.0 48.0 48.0 48.0 48.0 48.0 48.0 48.0 48.0 48.0 48.0 48.0 48.0 48.0 48.0 48.0 48.0 48.0 48.0 48.0 48.0 48.0 48.0 48.0 48.0 48.0 48.0 48.0 48.0 48.0 48.0 48.0 48.0 48.0 48.0 48.0 48.0 48.0 48.0 48.0 48.0 48.0 48.0 48.0 48.0 48.0 48.0 48.0 48.0 48.0 48.0 48.0 48.0 48.0 48.0 48.0 48.0 48.0 48.0 48.0 48.0 48.0 48.0 48.0 48.0 48.0 48.0 48.0 48.0 48.0 48.0 48.0 48.0 48.0 48.0 48.0 48.0 48.0 48.0 48.0 48.0 48.0 48.0 48.0 48.0 48.0 48.0 48.0 48.0 48.0 48.0 48.0 48.0 48.0 48.0 48.0 48.0 48.0 48.0 48.0 48.0 48.0 48.0 48.0 48.0 48.0 48.0 48.0 48.0 48.0 48.0 48.0 48.0 48.0 48.0 48.0 48.0 48.0 48.0 48.0 48.0 48.0 48.0 48.0 48.0 48.0 48.0 48.0 48.0 48.0 48.0 48.0 48.0 48.0 48.0 48.0 48.0 48.0 48.0 48.0 48.0 48.0 48.0 48.0 48.0 48.0 48.0 48.0 48.0 48.0 48.0 48.0 48.0 48.0 48.0 48.0 48.0 48.0 48.0 48.0 48.0 48.0 48.0	35								
40	35								
[8.3] [9.2] [10.2] [11.1] [12.1] [13.0] [14.3] [15.3] [4.5] [15.7] [9.6] [10.6] [11.6] [12.5] [13.5] [14.7] [15.7] [50	40								
45	40								
18.7	45								
50 28.5 31.5 34.5 37.5 40.5 43.5 47.5 50.5 19.11 [10.0] [11.0] [11.9] [12.9] [13.8] [15.1] [16.1] 55 22.8 32.8 35.8 38.8 41.8 44.8 48.8 51.8 60 31.0 34.0 37.0 40.0 43.0 46.0 50.0 53.0 60 31.0 34.0 37.0 40.0 43.0 46.0 50.0 53.0 60 32.3 35.3 38.3 41.3 44.3 47.3 51.3 54.3 61 32.3 35.3 38.3 41.3 44.3 47.3 51.3 54.3 70 33.5 36.5 39.5 42.5 45.5 48.5 52.5 55.5 [10.7] [11.6] [12.2] [13.5] [14.5] [15.4] [16.7] [17.7] 75 34.8 37.8 40.8 43.8	45								
[9.1] [10.0] [11.0] [11.9] [12.9] [13.8] [15.1] [16.1] [55 29.8 32.8 35.8 38.8 41.8 44.8 44.8 48.8 51.8 51.5 19.5 10.4 11.4 12.4 13.3 14.3 15.5 16.5 16.5 16.5 16.5 16.5 16.5 16.5 16.5 16.5 16.5 16.5 16.5 16.5 16.5 16.5 16.5 16.5 16.5 16.5 16.5 16.5 16.5 16.5 16.5 16.5 16.5 16.5 16.5 16.5 16.5 16.5 16.5 16.5 16.5 16.5 16.5 16.5 16.5 16.5 16.5 16.5 16.5 16.5 16.5 16.5 16.5 16.5 16.5 16.5 16.5 16.5 16.5 16.5 16.5 16.5 16.5 16.5 16.5 16.5 16.5 16.5 16.5 16.5 16.5 16.5 16.5 16.5 16.5 16.5 16.5 16.5 16.5 16.5 16.5 16.5 16.5 16.5 16.5 16.5 16.5 16.5 16.5 16.5 16.5 16.5 16.5 16.5 16.5 16.5 16.5 16.5 16.5 16.5 16.5 16.5 16.5 16.5 16.5 16.5 16.5 16.5 16.5 16.5 16.5 16.5 16.5 16.5 16.5 16.5 16.5 16.5 16.5 16.5 16.5 16.5 16.5 16.5 16.5 16.5 16.5 16.5 16.5 16.5 16.5 16.5 16.5 16.5 16.5 16.5 16.5 16.5 16.5 16.5 16.5 16.5 16.5 16.5 16.5 16.5 16.5 16.5 16.5 16.5 16.5 16.5 16.5 16.5 16.5 16.5 16.5 16.5 16.5 16.5 16.5 16.5 16.5 16.5 16.5 16.5 16.5 16.5 16.5 16.5 16.5 16.5 16.5 16.5 16.5 16.5 16.5 16.5 16.5 16.5 16.5 16.5 16.5 16.5 16.5 16.5 16.5 16.5 16.5 16.5 16.5 16.5 16.5 16.5 16.5 16.5 16.5 16.5 16.5 16.5 16.5 16.5 16.5 16.5 16.5 16.5 16.5 16.5 16.5 16.5 16.5 16.5 16.5 16.5 16.5 16.5 16.5 16.5 16.5 16.5 16.5 16.5 16.5 16.5 16.5 16.5 16.5 16.5 16.5 16.5 16.5 16.5 16.5 16.5 16.5 16.5 16.5 16.5 16.5 16.5 16.5 16.5 16.5 16.5 16.5 16.5 16.5 16.5 16.5 16.5 16.5 16.5 16.5 16.5 16.5 16.5 16.5 16.5 16.5 16.5 16.5 16.5 16.5 16.5 16.5 16.5 16.5 16.5 16.5 16.5 16.5 16.5 16.5 16.5	50								
55 29.8 32.8 35.8 38.8 41.8 44.8 48.8 51.8 60 31.0 34.0 37.0 40.0 43.0 46.0 50.0 53.0 60 31.0 34.0 37.0 40.0 43.0 46.0 50.0 53.0 61 19.9 [10.8] [11.8] [12.7] [13.7] [14.6] [15.9] [16.9] 65 32.3 35.3 38.3 41.3 44.3 47.3 51.3 54.3 70 33.5 36.5 39.5 42.5 45.5 48.5 52.5 55.5 [10.7] [11.6] [12.6] [13.5] [14.5] [15.4] [16.7] [17.7] 75 34.8 37.8 40.8 43.8 46.8 49.8 53.8 56.8 58.8 58.8 56.8 51.0 57.7 17.7 17.5 18.5 14.9 15.9 17.1 18.1 18.9 19.7 19.7	30								
[9.5] [10.4] [11.4] [12.4] [13.3] [14.3] [15.5] [16.5] [6.6] [19.9] [10.8] [11.8] [12.7] [13.7] [14.6] [15.9] [10.8] [11.8] [12.7] [13.7] [14.6] [15.9] [16.9] [16.8] [16.5] [16.9] [16.8] [17.3] [14.6] [15.9] [16.9] [16.8] [17.3] [14.6] [17.3] [14.6] [17.3] [16.3] [17.3] [17.3] [16.3] [17.3] [16.3] [17.3] [16.3] [17.3] [16.3] [17.3] [16.3] [17.3] [16.3] [17.3] [16.3] [17.3] [16.3] [17.3] [16.3] [17.3] [16.3] [17.3] [16.3] [17.3] [16.3] [17.3] [16.3] [17.3] [16.7] [17.7] [16.7] [17.7] [16.7] [17.7] [16.7] [17.7] [17.7] [18.9] [17.1] [18.1] [18.1] [18.3] [18.3] [18.3] [18.3] [18.3] [18.3] [18.3] [18.3] [18.3] [18.3] [18.3] [18.3] [18.3] [18.3] [18.3] [18.3] [18.3] [18.3] [18.3] [18.3] [18.3] [18.3] [18.3] [18.3] [18.3] [18.3] [18.3] [18.3] [18.3] [18.3] [18.3] [18.3] [18.3] [18.3] [18.3] [18.3] [18.3] [18.3] [18.3] [18.3] [18.3] [18.3] [18.3] [18.3] [18.3] [18.3] [18.3] [18.3] [18.3] [18.3] [18.3] [18.3] [18.3] [18.3] [18.3] [18.3] [18.3] [18.3] [18.3] [18.3] [18.3] [18.3] [18.3] [18.3] [18.3] [18.3] [18.3] [18.3] [18.3] [18.3] [18.3] [18.3] [18.3] [18.3] [18.3] [18.3] [18.3] [18.3] [18.3] [18.3] [18.3] [18.3] [18.3] [18.3] [18.3] [18.3] [18.3] [18.3] [18.3] [18.3] [18.3] [18.3] [18.3] [18.3] [18.3] [18.3] [18.3] [18.3] [18.3] [18.3] [18.3] [18.3] [18.3] [18.3] [18.3] [18.3] [18.3] [18.3] [18.3] [18.3] [18.3] [18.3] [18.3] [18.3] [18.3] [18.3] [18.3] [18.3] [18.3] [18.3] [18.3] [18.3] [18.3] [18.3] [18.3] [18.3] [18.3] [18.3] [18.3] [18.3] [18.3] [18.3] [18.3] [18.3] [18.3] [18.3] [18.3] [18.3] [18.3] [18.3] [18.3] [18.3] [18.3] [18.3] [18.3] [18.3] [18.3] [18.3] [18	55								
60 31.0 34.0 37.0 40.0 43.0 46.0 50.0 53.0 [9.9] [10.8] [11.8] [12.7] [13.7] [14.6] [15.9] [16.9] [16.9] [16.9] [16.9] [16.9] [16.9] [16.9] [16.9] [16.9] [16.9] [16.9] [16.9] [16.9] [16.9] [16.9] [16.9] [16.9] [16.9] [16.9] [16.9] [16.9] [16.9] [16.9] [16.9] [16.9] [16.9] [16.9] [16.9] [16.9] [16.9] [16.9] [16.9] [16.9] [16.9] [16.9] [16.9] [16.9] [16.9] [16.9] [16.9] [16.9] [16.9] [16.9] [16.9] [16.9] [16.9] [16.9] [16.9] [16.9] [16.9] [16.9] [16.9] [16.9] [16.9] [16.9] [16.9] [16.9] [16.9] [16.9] [16.9] [16.9] [16.9] [16.9] [16.9] [16.9] [16.9] [16.9] [16.9] [16.9] [16.9] [16.9] [16.9] [16.9] [16.9] [16.9] [16.9] [16.9] [16.9] [16.9] [16.9] [16.9] [16.9] [16.9] [16.9] [16.9] [16.9] [16.9] [16.9] [16.9] [16.9] [16.9] [16.9] [16.9] [16.9] [16.9] [16.9] [16.9] [16.9] [16.9] [16.9] [16.9] [16.9] [16.9] [16.9] [16.9] [16.9] [16.9] [16.9] [16.9] [16.9] [16.9] [16.9] [16.9] [16.9] [16.9] [16.9] [16.9] [16.9] [16.9] [16.9] [16.9] [16.9] [16.9] [16.9] [16.9] [16.9] [16.9] [16.9] [16.9] [16.9] [16.9] [16.9] [16.9] [16.9] [16.9] [16.9] [16.9] [16.9] [16.9] [16.9] [16.9] [16.9] [16.9] [16.9] [16.9] [16.9] [16.9] [16.9] [16.9] [16.9] [16.9] [16.9] [16.9] [16.9] [16.9] [16.9] [16.9] [16.9] [16.9] [16.9] [16.9] [16.9] [16.9] [16.9] [16.9] [16.9] [16.9] [16.9] [16.9] [16.9] [16.9] [16.9] [16.9] [16.9] [16.9] [16.9] [16.9] [16.9] [16.9] [16.9] [16.9] [16.9] [16.9] [16.9] [16.9] [16.9] [16.9] [16.9] [16.9] [16.9] [16.9] [16.9] [16.9] [16.9] [16.9] [16.9] [16.9] [16.9] [16.9] [16.9] [16.9] [16.9] [16.9] [16.9] [16.9] [16.9] [16.9] [16.9] [16.9] [16.9] [16.9] [16.9] [16.9] [16.9] [16.9] [16.9] [16.9] [16.9] [16.9] [16.9] [16.9] [16.9] [16.9] [16.9] [16.9] [16.9] [16.9] [16.9] [16.9] [16.9] [16.9] [16.9] [16.9] [16.9] [16.9] [16.9] [16.9] [16.9] [16.9] [16.9] [16.9] [16.9] [16.9] [16.9] [16.9] [16.9] [16.9] [16.9] [16.9] [16.9] [16.9] [16.9] [16.9] [16.9] [16.9] [16.9] [16.9] [16.9] [16.9] [16.9] [16.9] [16.9] [16.9] [16.9] [16.9] [16.9] [16.9] [16.9] [16.9] [16.9] [16.9] [16.9] [16.9] [16.9] [16.9] [16.9] [16.9] [16.9] [16.9] [1	33								
[9.9] [10.8] [11.8] [12.7] [13.7] [14.6] [15.9] [16.9] 65 32.3 35.3 38.3 41.3 44.3 47.3 51.3 54.3 70 33.5 36.5 39.5 42.5 45.5 48.5 52.5 55.5 [10.7] [11.6] [12.6] [13.5] [14.5] [15.4] [16.7] [17.7] 75 34.8 37.8 40.8 43.8 46.8 49.8 53.8 56.8 [11.1] [12.0] [13.0] [13.9] [14.9] [15.9] [17.1] [18.1] 80 36.0 39.0 42.0 45.0 48.0 51.0 55.0 58.0 [11.5] [12.4] [13.4] [14.3] [15.3] [16.2] [17.1] [18.1] 85 37.3 40.3 43.3 46.3 49.3 52.3 56.3 59.3 [11.9] [12.8] [13.8] [14.7] [15.7] <td>60</td> <td></td> <td></td> <td></td> <td></td> <td></td> <td></td> <td></td> <td></td>	60								
65 32.3 35.3 38.3 41.3 44.3 47.3 51.3 54.3 [10.3] [11.2] [12.2] [13.1] [14.1] [15.1] [15.1] [16.3] [17.3] [17.3] [17.3] [17.3] [17.3] [17.3] [17.3] [17.3] [17.3] [17.3] [17.3] [17.3] [17.3] [17.3] [17.3] [17.3] [17.3] [17.3] [17.3] [17.3] [17.3] [17.3] [17.3] [17.3] [17.3] [17.3] [17.3] [17.3] [17.3] [17.3] [17.3] [17.3] [17.3] [17.3] [17.3] [17.3] [17.3] [17.3] [17.3] [17.3] [17.3] [17.3] [17.3] [17.3] [17.3] [17.3] [17.3] [17.3] [17.3] [17.3] [17.3] [17.3] [17.3] [17.3] [17.3] [17.3] [17.3] [17.3] [17.3] [17.3] [17.3] [17.3] [17.3] [17.3] [17.3] [17.3] [17.3] [17.3] [17.3] [17.3] [17.3] [17.3] [17.3] [17.3] [17.3] [17.3] [17.3] [17.3] [17.3] [17.3] [17.3] [17.3] [17.3] [17.3] [17.3] [17.3] [17.3] [17.3] [17.3] [17.3] [17.3] [17.3] [17.3] [17.3] [17.3] [17.3] [17.3] [17.3] [17.3] [17.3] [17.3] [17.3] [17.3] [17.3] [17.3] [17.3] [17.3] [17.3] [17.3] [17.3] [17.3] [17.3] [17.3] [17.3] [17.3] [17.3] [17.3] [17.3] [17.3] [17.3] [17.3] [17.3] [17.3] [17.3] [17.3] [17.3] [17.3] [17.3] [17.3] [17.3] [17.3] [17.3] [17.3] [17.3] [17.3] [17.3] [17.3] [17.3] [17.3] [17.3] [17.3] [17.3] [17.3] [17.3] [17.3] [17.3] [17.3] [17.3] [17.3] [17.3] [17.3] [17.3] [17.3] [17.3] [17.3] [17.3] [17.3] [17.3] [17.3] [17.3] [17.3] [17.3] [17.3] [17.3] [17.3] [17.3] [17.3] [17.3] [17.3] [17.3] [17.3] [17.3] [17.3] [17.3] [17.3] [17.3] [17.3] [17.3] [17.3] [17.3] [17.3] [17.3] [17.3] [17.3] [17.3] [17.3] [17.3] [17.3] [17.3] [17.3] [17.3] [17.3] [17.3] [17.3] [17.3] [17.3] [17.3] [17.3] [17.3] [17.3] [17.3] [17.3] [17.3] [17.3] [17.3] [17.3] [17.3] [17.3] [17.3] [17.3] [17.3] [17.3] [17.3] [17.3] [17.3] [17.3] [17.3] [17.3] [17.3] [17.3] [17.3] [17.3] [17.3] [17.3] [17.3] [17.3] [17.3] [17.3] [17.3] [17.3] [17.3] [17.3] [17.3] [17.3] [17.3] [17.3] [17.3] [17.3] [17.3] [17.3] [17.3] [17.3] [17.3] [17.3] [17.3] [17.3] [17.3] [17.3] [17.3] [17.3] [17.3] [17.3] [17.3] [17.3] [17.3] [17.3] [17.3] [17.3] [17.3] [17.3] [17.3] [17.3] [17.3] [17.3] [17.3] [17.3] [17.3] [17.3] [17.3] [17.3] [17.3] [17.3] [17.3] [17.3] [17.3] [17.3] [17.3] [17.3] [00								
[10.3] [11.2] [12.2] [13.1] [14.1] [15.1] [16.3] [17.3] [70 33.5 36.5 39.5 42.5 45.5 45.5 48.5 52.5 55.5 55.5 [10.7] [11.6] [12.6] [13.5] [14.5] [15.4] [16.7] [17.7] [17.7] [17.7] [18.1] [10.7] [11.6] [12.6] [13.5] [14.5] [15.4] [15.4] [16.7] [17.7] [17.7] [18.1] [17.7] [18.1] [18.1] [18.1] [18.1] [18.1] [18.1] [18.1] [18.1] [18.1] [18.1] [18.1] [18.1] [18.1] [18.1] [18.1] [18.1] [18.1] [18.1] [18.1] [18.1] [18.1] [18.1] [18.1] [18.1] [18.1] [18.1] [18.1] [18.1] [18.1] [18.1] [18.1] [18.1] [18.1] [18.1] [18.1] [18.1] [18.1] [18.1] [18.1] [18.1] [18.1] [18.1] [18.1] [18.1] [18.1] [18.1] [18.1] [18.1] [18.1] [18.1] [18.1] [18.1] [18.1] [18.1] [18.1] [18.1] [18.1] [18.1] [18.1] [18.1] [18.1] [18.1] [18.1] [18.1] [18.1] [18.1] [18.1] [18.1] [18.1] [18.1] [18.1] [18.1] [18.1] [18.1] [18.1] [18.1] [18.1] [18.1] [18.1] [18.1] [18.1] [18.1] [18.1] [18.1] [18.1] [18.1] [18.1] [18.1] [18.1] [18.1] [18.1] [18.1] [18.1] [18.1] [18.1] [18.1] [18.1] [18.1] [18.1] [18.1] [18.1] [18.1] [18.1] [18.1] [18.1] [18.1] [18.1] [18.1] [18.1] [18.1] [18.1] [18.1] [18.1] [18.1] [18.1] [18.1] [18.1] [18.1] [18.1] [18.1] [18.1] [18.1] [18.1] [18.1] [18.1] [18.1] [18.1] [18.1] [18.1] [18.1] [18.1] [18.1] [18.1] [18.1] [18.1] [18.1] [18.1] [18.1] [18.1] [18.1] [18.1] [18.1] [18.1] [18.1] [18.1] [18.1] [18.1] [18.1] [18.1] [18.1] [18.1] [18.1] [18.1] [18.1] [18.1] [18.1] [18.1] [18.1] [18.1] [18.1] [18.1] [18.1] [18.1] [18.1] [18.1] [18.1] [18.1] [18.1] [18.1] [18.1] [18.1] [18.1] [18.1] [18.1] [18.1] [18.1] [18.1] [18.1] [18.1] [18.1] [18.1] [18.1] [18.1] [18.1] [18.1] [18.1] [18.1] [18.1] [18.1] [18.1] [18.1] [18.1] [18.1] [18.1] [18.1] [18.1] [18.1] [18.1] [18.1] [18.1] [18.1] [18.1] [18.1] [18.1] [18.1] [18.1] [18.1] [18.1] [18.1] [18.1] [18.1] [18.1] [18.1] [18.1] [18.1] [18.1] [18.1] [18.1] [18.1] [18.1] [18.1] [18.1] [18.1] [18.1] [18.1] [18.1] [18.1] [18.1] [18.1] [18.1] [18.1] [18.1] [18.1] [18.1] [18.1] [18.1] [18.1] [18.1] [18.1] [18.1] [18.1] [18.1] [18.1] [18.1] [18.1] [18.1] [18.1] [18.1] [18.1] [18.1] [18.1] [18.1] [18.1] [18.	65								
70 33.5 36.5 39.5 42.5 45.5 48.5 52.5 55.5 10.77 [11.6] [12.6] [13.5] [14.5] [15.4] [16.7] [17.7] 75 34.8 37.8 40.8 43.8 46.8 49.8 53.8 56.8 [11.1] [12.0] [13.0] [13.9] [14.9] [15.9] [17.1] [18.1] 80 36.0 39.0 42.0 45.0 48.0 51.0 55.0 58.0 [11.5] [12.4] [13.4] [14.3] [15.3] [16.2] [17.5] [18.5] 85 37.3 40.3 43.3 46.3 49.3 52.3 56.3 59.3 85 37.3 40.3 43.3 46.3 49.3 52.3 56.3 59.3 85 37.3 40.3 43.3 46.5 49.5 50.5 53.5 57.5 60.5 85 38.5 41.5 44.5	00								
[10.7] [11.6] [12.6] [13.5] [14.5] [15.4] [16.7] [17.7] 75 34.8 37.8 40.8 43.8 46.8 49.8 53.8 56.8 [11.1] [12.0] [13.0] [13.9] [14.9] [15.9] [17.1] [18.1] 80 36.0 39.0 42.0 45.0 48.0 51.0 55.0 58.0 [11.5] [12.4] [13.4] [14.3] [15.3] [16.2] [17.5] [18.5] 85 37.3 40.3 43.3 46.3 49.3 52.3 56.3 59.3 11.9] [12.8] [13.8] [14.7] [15.7] [16.6] [17.9] [18.9] 90 38.5 41.5 44.5 47.5 50.5 53.5 57.5 60.5 [12.3] [13.2] [14.2] [15.1] [16.1] [17.0] [18.3] [19.3] 95 39.8 42.8 45.8 48.8 5	70								
75 34.8 37.8 40.8 43.8 46.8 49.8 53.8 56.8 [11.1] [12.0] [13.0] [13.9] [14.9] [15.9] [17.1] [18.1] 80 36.0 39.0 42.0 45.0 48.0 51.0 55.0 58.0 [11.5] [12.4] [13.4] [14.3] [15.3] [16.2] [17.5] [18.5] 85 37.3 40.3 43.3 46.3 49.3 52.3 56.3 59.3 [11.9] [12.8] [13.8] [14.7] [15.7] [16.6] [17.9] [18.9] 90 38.5 41.5 44.5 47.5 50.5 53.5 57.5 60.5 [12.3] [13.2] [14.2] [15.1] [16.1] [17.0] [18.3] [19.3] 95 39.8 42.8 45.8 48.8 51.8 54.8 58.8 61.8 [12.7] [13.6] [14.6] [15.5] [16.5] </td <td>. 0</td> <td></td> <td></td> <td></td> <td></td> <td></td> <td></td> <td></td> <td></td>	. 0								
80 36.0 39.0 42.0 45.0 48.0 51.0 55.0 58.0 81 36.0 39.0 42.0 45.0 48.0 51.0 55.0 58.0 85 37.3 40.3 43.3 46.3 49.3 52.3 56.3 59.3 85 37.3 40.3 43.3 46.3 49.3 52.3 56.3 59.3 90 38.5 41.5 44.5 47.5 50.5 53.5 57.5 60.5 [12.3] [13.2] [14.2] [15.1] [16.1] [17.0] [18.3] [19.3] 95 39.8 42.8 45.8 48.8 51.8 54.8 58.8 61.8 [12.7] [13.6] [14.6] [15.5] [16.5] [17.4] [18.7] [19.7] 100 41.0 44.0 47.0 50.0 53.0 56.0 60.0 105 42.3 45.3 48.3 51.3	75								
80 36.0 39.0 42.0 45.0 48.0 51.0 55.0 58.0 81 [11.5] [12.4] [13.4] [14.3] [15.3] [16.2] [17.5] [18.5] 85 37.3 40.3 43.3 46.3 49.3 52.3 56.3 59.3 90 38.5 41.5 44.5 47.5 50.5 53.5 57.5 60.5 1[12.3] [13.2] [14.2] [15.1] [16.1] [17.0] [18.3] [19.3] 95 39.8 42.8 45.8 48.8 51.8 54.8 58.8 61.8 [12.7] [13.6] [14.6] [15.5] [16.5] [17.4] [18.7] [19.7] 100 41.0 44.0 47.0 50.0 53.0 56.0 60.0 110 42.3 45.3 48.3 51.3 54.3 57.3 110 43.5 46.5 49.5 52.5 55.5 58.5 115									
[11.5] [12.4] [13.4] [14.3] [15.3] [16.2] [17.5] [18.5] 85 37.3 40.3 43.3 46.3 49.3 52.3 56.3 59.3 [11.9] [12.8] [13.8] [14.7] [15.7] [16.6] [17.9] [18.9] 90 38.5 41.5 44.5 47.5 50.5 53.5 57.5 60.5 [12.3] [13.2] [14.2] [15.1] [16.1] [17.0] [18.3] [19.3] 95 39.8 42.8 45.8 48.8 51.8 54.8 58.8 61.8 95 39.8 42.8 45.8 48.8 51.8 54.8 58.8 61.8 95 39.8 42.8 45.8 48.8 51.8 54.8 58.8 61.8 90 41.0 44.0 47.0 50.0 53.0 56.0 60.0 105 42.3 45.3 48.3 51.3	80								
85 37.3 40.3 43.3 46.3 49.3 52.3 56.3 59.3 [11.9] [12.8] [13.8] [14.7] [15.7] [16.6] [17.9] [18.9] 90 38.5 41.5 44.5 47.5 50.5 53.5 57.5 60.5 [12.3] [13.2] [14.2] [15.1] [16.1] [17.0] [18.3] [19.3] 95 39.8 42.8 45.8 48.8 51.8 54.8 58.8 61.8 [12.7] [13.6] [14.6] [15.5] [16.5] [17.4] [18.7] [19.7] 100 41.0 44.0 47.0 50.0 53.0 56.0 60.0 [13.0] [14.0] [15.0] [15.9] [16.9] [17.8] [19.1] 105 42.3 45.3 48.3 51.3 54.3 57.3 [13.5] [14.4] [15.4] [16.3] [17.3] [18.2] 110 43.5 46.5 49.5 52.5 55.5 58.5 115 44.8 47.8 50.8 53.8 56.8									
[11.9] [12.8] [13.8] [14.7] [15.7] [16.6] [17.9] [18.9] 90 38.5 41.5 44.5 47.5 50.5 53.5 57.5 60.5 [12.3] [13.2] [14.2] [15.1] [16.1] [17.0] [18.3] [19.3] 95 39.8 42.8 45.8 48.8 51.8 54.8 58.8 61.8 [12.7] [13.6] [14.6] [15.5] [16.5] [17.4] [18.7] [19.7] 100 41.0 44.0 47.0 50.0 53.0 56.0 60.0 10 [13.0] [14.0] [15.0] [15.9] [16.9] [17.8] [19.1] 105 42.3 45.3 48.3 51.3 54.3 57.3 110 43.5 46.5 49.5 52.5 55.5 58.5 115 44.8 47.8 50.8 53	85								
90 38.5 41.5 44.5 47.5 50.5 53.5 57.5 60.5 [12.3] [13.2] [14.2] [15.1] [16.1] [17.0] [18.3] [19.3] 95 39.8 42.8 45.8 48.8 51.8 54.8 58.8 61.8 [12.7] [13.6] [14.6] [15.5] [16.5] [17.4] [18.7] [19.7] 100 41.0 44.0 47.0 50.0 53.0 56.0 60.0 [13.0] [14.0] [15.0] [15.9] [16.9] [17.8] [19.1] 105 42.3 45.3 48.3 51.3 54.3 57.3 [13.5] [14.4] [15.4] [16.3] [17.3] [18.2] 110 43.5 46.5 49.5 52.5 55.5 58.5 [13.8] [14.8] [15.8] [16.7] [17.7] [18.6] 115 44.8 47.8 50.8 53.8 56.8 [14.3] [15.2] [16.2] [17.1] [18.1] 120 46.0 49.0 52.0 55.0 58.0									
[12.3] [13.2] [14.2] [15.1] [16.1] [17.0] [18.3] [19.3] 95 39.8 42.8 45.8 48.8 51.8 54.8 58.8 61.8 [12.7] [13.6] [14.6] [15.5] [16.5] [17.4] [18.7] [19.7] 100 41.0 44.0 47.0 50.0 53.0 56.0 60.0 [13.0] [14.0] [15.0] [15.9] [16.9] [17.8] [19.1] 105 42.3 45.3 48.3 51.3 54.3 57.3 [13.5] [14.4] [15.4] [16.3] [17.3] [18.2] 110 43.5 46.5 49.5 52.5 55.5 58.5 115 44.8 47.8 50.8 53.8 56.8 14.4.3 [15.2] [16.2] [17.1] [18.1]	90								
95 39.8 42.8 45.8 48.8 51.8 54.8 58.8 61.8 [12.7] [13.6] [14.6] [15.5] [16.5] [17.4] [18.7] [19.7] 100 41.0 44.0 47.0 50.0 53.0 56.0 60.0 [13.0] [14.0] [15.0] [15.9] [16.9] [17.8] [19.1] 105 42.3 45.3 48.3 51.3 54.3 57.3 [13.5] [14.4] [15.4] [16.3] [17.3] [18.2] 110 43.5 46.5 49.5 52.5 55.5 58.5 [13.8] [14.8] [14.8] [15.8] [16.7] [17.7] [18.6] 115 44.8 47.8 50.8 53.8 56.8									
$ \begin{bmatrix} 12.7 \\ 100 \\ 41.0 \\ 44.0 \\ 44.0 \\ 47.0 \\ 50.0 \\ 50.0 \\ 53.0 \\ 56.0 \\ 60.0 \\ \\ 50.0 \\ 53.0 \\ 56.0 \\ 60.0 \\ \\ 50.0 \\ 50.0 \\ 50.0 \\ 50.0 \\ 50.0 \\ 50.0 \\ 50.0 \\ 50.0 \\ 50.0 \\ 50.0 \\ 50.0 \\ 50.0 \\ 50.0 \\ 50.0 \\ 50.0 \\ 50.0 \\ 50.0 \\ 50.0 \\ 50.0 \\ 50.0 \\ 50.0 \\ 50.0 \\ 50.0 \\ 50.0 \\ 50.0 \\ 50.0 \\ 50.0 \\ 50.0 \\ 50.0 \\ 50.0 \\ 50.0 \\ 50.0 \\ 50.0 \\ 50.0 \\ 50.0 \\ 50.0 \\ 50.0 \\ 50.0 \\ 50.0 \\ 50.0 \\ 50.0 \\ 50.0 \\ 50.0 \\ 50.0 \\ 50.0 \\ 50.0 \\ 50.0 \\ 50.0 \\ 50.0 \\ 50.0 \\ 50.0 \\ 50.0 \\ 50.0 \\ 50.0 \\ 50.0 \\ 50.0 \\ 50.0 \\ 50.0 \\ 50.0 \\ 50.0 \\ 50.0 \\ 50.0 \\ 50.0 \\ 50.0 \\ 50.0 \\ 50.0 \\ 50.0 \\ 50.0 \\ 50.0 \\ 50.0 \\ 50.0 \\ 50.0 \\ 50.0 \\ 50.0 \\ 50.0 \\ 50.0 \\ 50.0 \\ 50.0 \\ 50.0 \\ 50.0 \\ 50.0 \\ 50.0 \\ 50.0 \\ 50.0 \\ 50.0 \\ 50.0 \\ 50.0 \\ 50.0 \\ 50.0 \\ 50.0 \\ 50.0 \\ 50.0 \\ 50.0 \\ 50.0 \\ 50.0 \\ 50.0 \\ 50.0 \\ 50.0 \\ 50.0 \\ 50.0 \\ 50.0 \\ 50.0 \\ 50.0 \\ 50.0 \\ 50.0 \\ 50.0 \\ 50.0 \\ 50.0 \\ 50.0 \\ 50.0 \\ 50.0 \\ 50.0 \\ 50.0 \\ 50.0 \\ 50.0 \\ 50.0 \\ 50.0 \\ 50.0 \\ 50.0 \\ 50.0 \\ 50.0 \\ 50.0 \\ 50.0 \\ 50.0 \\ 50.0 \\ 50.0 \\ 50.0 \\ 50.0 \\ 50.0 \\ 50.0 \\ 50.0 \\ 50.0 \\ 50.0 \\ 50.0 \\ 50.0 \\ 50.0 \\ 50.0 \\ 50.0 \\ 50.0 \\ 50.0 \\ 50.0 \\ 50.0 \\ 50.0 \\ 50.0 \\ 50.0 \\ 50.0 \\ 50.0 \\ 50.0 \\ 50.0 \\ 50.0 \\ 50.0 \\ 50.0 \\ 50.0 \\ 50.0 \\ 50.0 \\ 50.0 \\ 50.0 \\ 50.0 \\ 50.0 \\ 50.0 \\ 50.0 \\ 50.0 \\ 50.0 \\ 50.0 \\ 50.0 \\ 50.0 \\ 50.0 \\ 50.0 \\ 50.0 \\ 50.0 \\ 50.0 \\ 50.0 \\ 50.0 \\ 50.0 \\ 50.0 \\ 50.0 \\ 50.0 \\ 50.0 \\ 50.0 \\ 50.0 \\ 50.0 \\ 50.0 \\ 50.0 \\ 50.0 \\ 50.0 \\ 50.0 \\ 50.0 \\ 50.0 \\ 50.0 \\ 50.0 \\ 50.0 \\ 50.0 \\ 50.0 \\ 50.0 \\ 50.0 \\ 50.0 \\ 50.0 \\ 50.0 \\ 50.0 \\ 50.0 \\ 50.0 \\ 50.0 \\ 50.0 \\ 50.0 \\ 50.0 \\ 50.0 \\ 50.0 \\ 50.0 \\ 50.0 \\ 50.0 \\ 50.0 \\ 50.0 \\ 50.0 \\ 50.0 \\ 50.0 \\ 50.0 \\ 50.0 \\ 50.0 \\ 50.0 \\ 50.0 \\ 50.0 \\ 50.0 \\ 50.0 \\ 50.0 \\ 50.0 \\ 50.0 \\ 50.0 \\ 50.0 \\ 50.0 \\ 50.0 \\ 50.0 \\ 50.0 \\ 50.0 \\ 50.0 \\ 50.0 \\ 50.0 \\ 50.0 \\ 50.0 \\ 50.0 \\ 50.0 \\ 50.0 \\ 50.0 \\ 50.0 \\ 50.0 \\ 50.0 \\ 50.0 \\ 50.0 \\ 50.0 \\ 50.0 \\ 50.0 \\ 50.0 \\ 50.0 \\ 50.0 \\ 50.0 \\ 50.0 \\ 50.0 \\ 50.0 \\ 50.0 \\ 50.0 \\ 50.0 \\ 50.0 \\ 50.0 \\ 50.0 \\ 50.0 \\ 50.0 \\ 50.0 \\ 50.0 \\ 50.0 \\ 50.0 \\ 50.0 \\ 50.0 \\ 50.0 \\ 50.0 \\ 50.0 \\ 50.0 \\ $	95								
100 41.0 44.0 47.0 50.0 53.0 56.0 60.0 [13.0] [14.0] [15.0] [15.9] [16.9] [17.8] [19.1] 105 42.3 45.3 48.3 51.3 54.3 57.3 [13.5] [14.4] [15.4] [16.3] [17.3] [18.2] 110 43.5 46.5 49.5 52.5 55.5 58.5 [13.8] [14.8] [15.8] [16.7] [17.7] [18.6] 115 44.8 47.8 50.8 53.8 56.8 [14.3] [15.2] [16.2] [17.1] [18.1] 120 46.0 49.0 52.0 55.0 58.0									
[13.0] [14.0] [15.0] [15.9] [16.9] [17.8] [19.1] 105 42.3 45.3 48.3 51.3 54.3 57.3 [13.5] [14.4] [15.4] [16.3] [17.3] [18.2] 110 43.5 46.5 49.5 52.5 55.5 58.5 [13.8] [14.8] [15.8] [16.7] [17.7] [18.6] 115 44.8 47.8 50.8 53.8 56.8 [14.3] [15.2] [16.2] [17.1] [18.1] 120 46.0 49.0 52.0 55.0 58.0	100								
105 42.3 45.3 48.3 51.3 54.3 57.3 [13.5] [14.4] [15.4] [16.3] [17.3] [18.2] 110 43.5 46.5 49.5 52.5 55.5 58.5 [13.8] [14.8] [15.8] [16.7] [17.7] [18.6] 115 44.8 47.8 50.8 53.8 56.8 [14.3] [15.2] [16.2] [17.1] [18.1] 120 46.0 49.0 52.0 55.0 58.0							[17.8]	[19.1]	
[13.5] [14.4] [15.4] [16.3] [17.3] [18.2] 110 43.5 46.5 49.5 52.5 55.5 58.5 [13.8] [14.8] [15.8] [16.7] [17.7] [18.6] 115 44.8 47.8 50.8 53.8 56.8 [14.3] [15.2] [16.2] [17.1] [18.1] 120 46.0 49.0 52.0 55.0 58.0	105					54.3	57.3		
110 43.5 46.5 49.5 52.5 55.5 58.5 [13.8] [14.8] [15.8] [16.7] [17.7] [18.6] 115 44.8 47.8 50.8 53.8 56.8 [14.3] [15.2] [16.2] [17.1] [18.1] 120 46.0 49.0 52.0 55.0 58.0		[13.5]			[16.3]		[18.2]		
[13.8] [14.8] [15.8] [16.7] [17.7] [18.6] 115 44.8 47.8 50.8 53.8 56.8 [14.3] [15.2] [16.2] [17.1] [18.1] 120 46.0 49.0 52.0 55.0 58.0	110					55.5	58.5		
115 44.8 47.8 50.8 53.8 56.8 .		[13.8]	[14.8]	[15.8]	[16.7]	[17.7]	[18.6]		
[14.3] [15.2] [16.2] [17.1] [18.1] 120 46.0 49.0 52.0 55.0 58.0	115								
120 46.0 49.0 52.0 55.0 58.0		[14.3]	[15.2]	[16.2]		[18.1]			
	120								
[14.0] [15.0] [16.0] [17.5] [18.5]		[14.6]	[15.6]	[16.6]	[17.5]	[18.5]			

^A To convert to metric dimensions, 1 in. = 25.4 mm.
^B Piles purchased as "8-in. and natural taper" have a required minimum tip circumference of 25 in. and are available in lengths of 20 to 45 ft.

TABLE X1.5 Specified Tip Circumferences with Corresponding Minimum Butt Circumferences for Southern Yellow Pine Piles^{A,B,C}
[Approximate Diameters in Brackets]

		<u>-</u>	Approximate Diai					
Required Minimum	16	19	22	25	28	31	35	38
Tip Circumference, in.	[5]	[6]	[7]	[8]	[9]	[10]	[11]	[12]
Length, ft			Mi	nimum Circumferei	nces 3 ft from Butt	, in.		
20	19	22	25	28	31	34	38	41
	[6.0]	[7.0]	[8.0]	[8.9]	[9.9]	[10.8]	[12.1]	[13.0]
25	20	23	26	29	32	35	39	42
	[6.4]	[7.3]	[8.3]	[9.2]	[10.2]	[11.1]	[12.4]	[13.4]
30	21	24	27	30	33	36	40	43
	[6.7]	[7.6]	[8.6]	[9.5]	[10.5]	[11.4]	[12.7]	[13.7]
35	22	25	28	31	34	37	41	44
	[7.0]	[8.0]	[8.9]	[9.9]	[10.8]	[11.8]	[13.0]	[14.0]
40		26	29	32	35	38	42	45
		[8.3]	[9.2]	[10.2]	[11.1]	[12.1]	[13.4]	[14.3]
45		27	30	33	36	39	43	46
		[8.6]	[9.5]	[10.5]	[11.4]	[12.4]	[13.7]	[14.6]
50			31	34	37	40	44	47
			[9.9]	[10.8]	[11.8]	[12.7]	[14.0]	[15.0]
55			32	35	38	41	45	48
			[10.2]	[11.1]	[12.1]	[13.0]	[14.3]	[15.3]
60			33	36	39	42	46	49
			[10.5]	[11.4]	[12.4]	[13.4]	[14.6]	[15.6]
65			34	37	40	43	47	50
			[10.8]	[11.8]	[12.7]	[13.7]	[15.0]	[15.9]
70			35	38	41	44	48	51
			[11.1]	[12.1]	[13.6]	[14.0]	[15.3]	[16.2]
75			36	39	42	45	49	52
			[11.4]	[12.4]	[13.4]	[14.3]	[15.6]	[16.6]
80			37	40	43	46	50	53
			[11.8]	[12.7]	[13.7]	[14.6]	[15.9]	[16.9]
85			38	41	44	47	51	54
			[12.1]	[13.0]	[14.0]	[15.0]	[16.2]	[17.2]
90			39	42	45	48	52	55
			[12.4]	[13.4]	[14.3]	[15.3]	[16.6]	[17.5]

^A To convert to metric dimensions, 1 in. = 25.4 mm.

ASTM International takes no position respecting the validity of any patent rights asserted in connection with any item mentioned in this standard. Users of this standard are expressly advised that determination of the validity of any such patent rights, and the risk of infringement of such rights, are entirely their own responsibility.

This standard is subject to revision at any time by the responsible technical committee and must be reviewed every five years and if not revised, either reapproved or withdrawn. Your comments are invited either for revision of this standard or for additional standards and should be addressed to ASTM International Headquarters. Your comments will receive careful consideration at a meeting of the responsible technical committee, which you may attend. If you feel that your comments have not received a fair hearing you should make your views known to the ASTM Committee on Standards, at the address shown below.

This standard is copyrighted by ASTM International, 100 Barr Harbor Drive, PO Box C700, West Conshohocken, PA 19428-2959, United States. Individual reprints (single or multiple copies) of this standard may be obtained by contacting ASTM at the above address or at 610-832-9585 (phone), 610-832-9555 (fax), or service@astm.org (e-mail); or through the ASTM website (www.astm.org).

^B Piles purchased as "8-in. and natural taper" have a required minimum tip circumference of 25 in. and are available in lengths of 20 to 45 ft.

^C Southern Yellow Pine piles are generally available in lengths shorter than 70 ft. or girth of less than 50 in. at 3 ft. from butt. A dark horizontal line in each column designates pile sizes (above the line) which are generally available. The purchaser should inquire as to availability of sizes below the lines.